CENTRAL JERSEY HEALTH INSURANCE FUND - 31714 COVID-19 Weekly Update

Group Number(s): 143735,659552,737415,866354



Actual paid claim amounts may vary from this report once claims are finalized. The information in this report is intended to provide weekly insights as a leading indicator based on the informatio available, which may differ from final results.

Data in this report is from March 1 to current (excluding graphs)

Why use this report...

Stay informed about potential COVID-19 claims activity and volume with insights from the Weekly COVID-19 Update.

In advance of the detailed Monthly Analytic Report, on a weekly basis you will have insight into Coronavirus-related data including:

- Weekly test volume
- Weekly claimants
- Adjudicated claim amounts

In addition, the weekly update provides information on:

- Telemedicine related claims (COVID-19 as well as non-COVID related services)
- Overall medical claim activity

Weekly Updates contain high level information on overall claims and telemedicine claims (both Coronavirus and non-Coronavirus) to provide insight into pattern changes. COVID-19 Monthly Reports more fully explore the types of services and population being impacted during the pandemic. We will continue to refine and expand the data within these views as we monitor changes that may impact the analysis.

Additional Resources....

You can find more information on COVID-19 at these links

https://www.cdc.gov/coronavirus/2019-ncov/index.html

https://www.who.int/emergencies/diseases/novel-coronavirus-2019

https://www.cdc.gov/coronavirus/2019-ncov/about/ steps-when-sick.html

https://www.aetna.com/individuals-families/member-rightsresources/covid19.html



Things to consider when reviewing the data...



Reporting is based on the primary diagnosis code on a claim



Standard codes and coding guidance have rapidly evolved. While health care institutions adjust to new codes and coding changes, claims may be understated based on:

- Provider variance in understanding billing guidance
- Inability to confirm diagnosis due to testing limitations
- Test results received by provider post-claim submission
- No claim submission (e.g., testing covered by public health entity or inpatient)
- Claim submission prior to the introduction of COVID-19 specific ICD-10 codes

Claim counts in this report represent the number of claims processed each week. If a claim is paid in one week and then adjusted in a subsequent week, the claim will be counted in each week

What codes are used in the weekly update.....

The following diagnoses and procedures are used to identify likely COVID-19 related claims in this update:

COVID-19- Specific Diagnosis Codes - New World Health Organization codes for COVID-19 cases released April 1, 2020. Widespread adoption expected to take time:

U07.1 - COVID-19 confirmed cases

U07.2 - Unconfirmed suspected cases not expected to be billed.

Coronavirus Diagnosis Codes - Providers were guided to bill these in the initial outbreak:

B97.29 - Other coronavirus as the cause of diseased **B34.2** - Coronavirus infection, unspecified

Exposure Diagnosis Codes - Pre-existing codes used for COVID-19 screenings and for non-confirmed/non-presumptive cases. Because these codes may also be used for suspected exposure to other biological agents and viral communicable diseases, some billing may be for non-COVID related scenarios:

Z03.818 - Suspected exposure to other biological agents ruled out **Z20.828** - Exposure to other viral communicable diseases

Testing Procedure Codes - Codes used to identify COVID-19 and antibody testing: 86328, 87635, 86769, C9803, 0202U,U0001, U0002, U0003, U0004, G2023, G2024

Telemedicine - Metrics include Teladoc as well as community based providers performing approved telemedicine services

These codes represent our current best efforts to identify likely COVID-19 activity, reflected in this update.

CENTRAL JERSEY HEALTH INSURANCE FUND - 31714 COVID-19 Weekly Update Group Number(s): 143735,659552,737415,866354



Actual paid claim amounts may vary from this report once claims are finalized. The information in this report is intended to provide weekly insights as a leading indicator based on the information available, which may differ from final results. Data in this report is from March 1 to current (excluding graphs)

COVID-19 Claims Activity

What claims have been adjudicated for COVID-19 related diagnoses and/or testing?

Use these insights to:

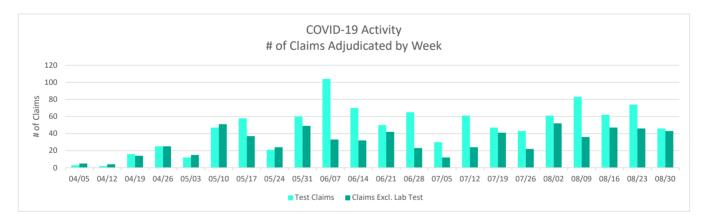
✓ Monitor estimated weekly plan expenses associated with COVID-19

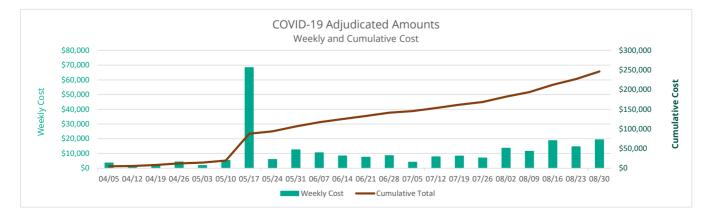
✓ Understand the relative impact on overall claim spend

At a glance

	Q		<u>୍ୱରେ</u> ଜନ୍ମ ।		
	COVID-19 paid	# of Tests	Unique Claimants Excluding Lab Tests	Unique Claimants Lab Tests	
Current Week	\$19,326	46	41	43	
3/1 - 8/30	\$246,483	1,040	460	739	

How does this week compare to previous weeks?





CENTRAL JERSEY HEALTH INSURANCE FUND - 31714 COVID-19 Weekly Update Group Number(s): 143735,659552,737415,866354



Actual paid claim amounts may vary from this report once claims are finalized. The information in this report is intended to provide weekly insights as a leading indicator based on the information available, which may differ from final results. Data in this report is from March 1 to current (excluding graphs)

Telemedicine Monitor

What is the recent Telemedicine claims activity?

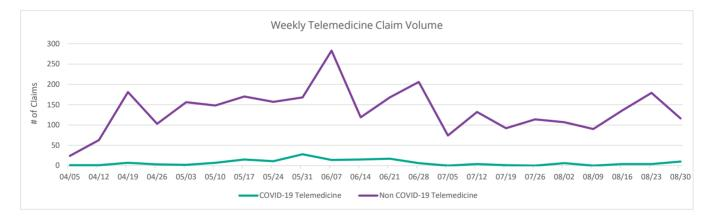
Use these insights to

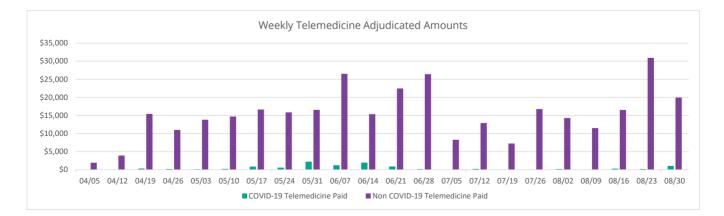
✓ Review monthly growth of both Teladoc and community based providers providing approved telemedicine services
✓ Understand trends driven by COVID-19 related claims verses overall utilization for non-virus related conditions

At a glance

U					
	COVID-19 telemedicine paid	Non COVID-19 telemedicine paid	COVID-19 telemedicine claims	Non COVID-19 telemedicine claims	
Current Week	\$1,057	\$19,968	10	116	
3/1 - 8/30	\$11,092	\$339,421	156	2,990	

How is Telemedicine changing over time?







Actual paid claim amounts may vary from this report once claims are finalized. The information in this report is intended to provide weekly insights as a leading indicator based on the information available, which may differ from final results. Data in this report is from March 1 to current (excluding graphs)

Total Weekly Adjudicated Claims

What is the overall adjudicated claim activity on a weekly basis?

Use these insights to:

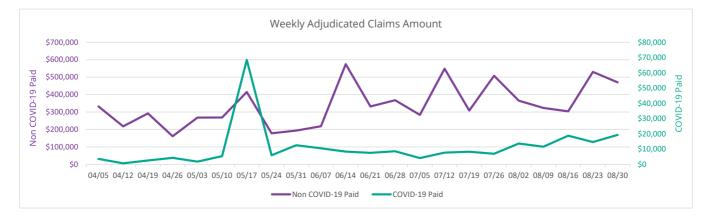
✓ Monitor weekly changes in claim levels for COVID-19 vs. other claim expenses
✓ Review how weekly claims are trending compared to anticipated levels or prior year experience

At a glance



How does this week compare to previous weeks?







Actual paid claim amounts may vary from this report once claims are finalized. The information in this report is intended to provide weekly insights as a leading indicator based on the information available, which may differ from final results. Data in this report is from March 1 to current (excluding graphs)

By the numbers

What are the COVID-19 activity details by week?

	# of Claimants*			# of Claims		Adjudicated Amount			
Week									
Ending	Non-tests	Tests	Total	Non-tests	Tests	Total	Non-tests	Tests	Total
03/08	0	0	0	0	0	0	\$0	\$0	\$0
03/15	0	0	0	0	0	0	\$0	\$0	\$0
03/22	0	0	0	0	0	0	\$0	\$0	\$0
03/29	2	0	2	2	0	2	\$1,241	\$0	\$1,241
04/05	5	3	8	5	3	8	\$3,441	\$154	\$3,595
04/12	4	2	6	4	2	6	\$591	\$92	\$683
04/19	9	15	24	14	16	30	\$1,650	\$900	\$2,551
04/26	22	25	47	25	25	50	\$2,999	\$1,283	\$4,282
05/03	15	12	27	15	12	27	\$1,290	\$539	\$1,830
05/10	50	47	97	51	47	98	\$3,246	\$2,113	\$5,359
05/17	34	53	87	37	58	95	\$63,078	\$5,313	\$68,391
05/24	23	21	44	24	21	45	\$4,137	\$1,847	\$5,984
05/31	44	58	102	49	60	109	\$6,081	\$6,477	\$12,558
06/07	31	100	131	33	104	137	\$3,535	\$7,005	\$10,539
06/14	29	69	98	32	70	102	\$3,921	\$4,434	\$8,356
06/21	38	48	86	42	50	92	\$3,627	\$3,910	\$7,537
06/28	23	64	87	23	65	88	\$2,481	\$6,120	\$8,601
07/05	12	28	40	12	30	42	\$1,863	\$2,232	\$4,096
07/12	21	60	81	24	61	85	\$2,640	\$5,083	\$7,723
07/19	39	45	84	41	47	88	\$4,240	\$4,079	\$8,318
07/26	21	42	63	22	43	65	\$3,043	\$3,931	\$6,974
08/02	51	60	111	52	61	113	\$7,165	\$6,480	\$13,645
08/09	36	80	116	36	83	119	\$4,233	\$7,313	\$11,545
08/16	45	59	104	47	62	109	\$12,127	\$6,630	\$18,757
08/23	44	65	109	46	74	120	\$7,582	\$7,013	\$14,594
08/30	41	43	84	43	46	89	\$15,341	\$3,985	\$19,326